







**Never Stand Still** 

Faculty of Science

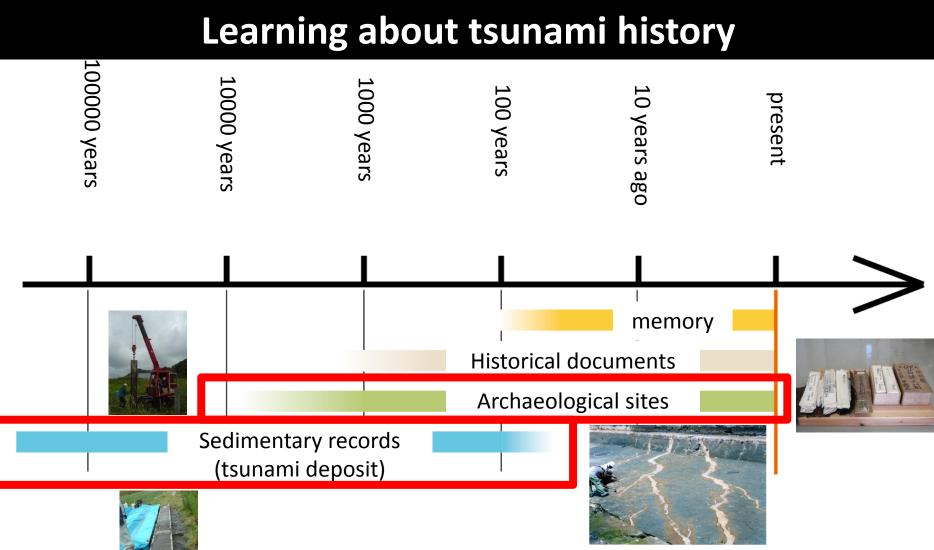
School of Biological, Earth and Environmental Sciences

#### One fundamental issue arising:

# NOT ALL EARTHQUAKES GENERATE TSUNAMIS AND NOT ALL TSUNAMIS ARE GENERATED BY EARTHQUAKES

- Complex sources volcanoes/mass failures (hugely underrepresented)/complex subduction zones
- Tsunami research demonstrably separate from seismology because that limits thinking to EQs alone
- Tsunamologists striving to avoid
  "Souteigai tsunamis" (oh yes tsunamis has an 's'!)



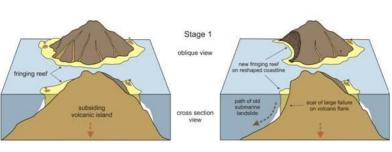




Classic Darwinian model

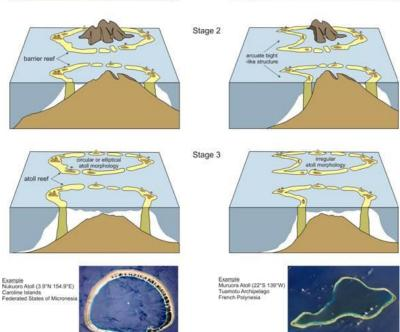
# **Emerging international issues**

#### Tsunamis occurred where no problem currently perceived



irregular atoll plan morphology

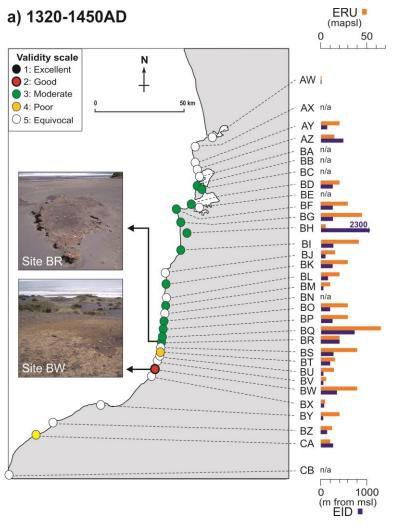
 Coastal geomorphology tells us a lot – who is looking?



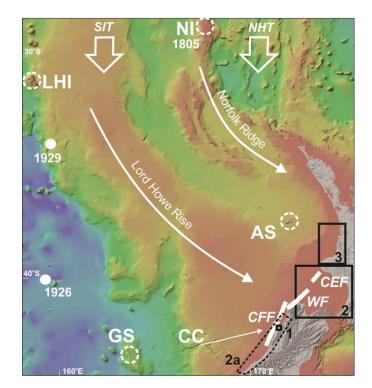




#### Tsunamis occurred where no problem currently perceived

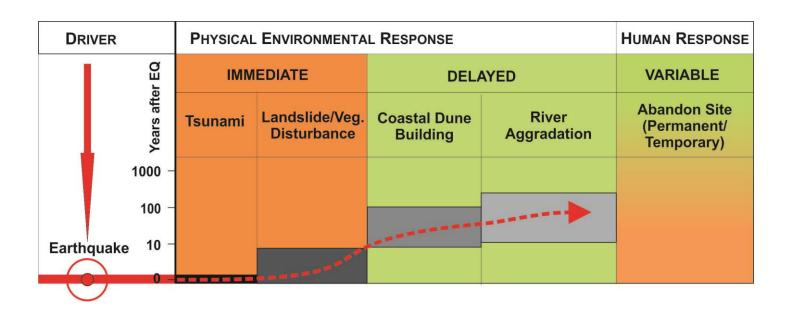


 Coastal archaeology/Purakau tells us a lot – who is looking?



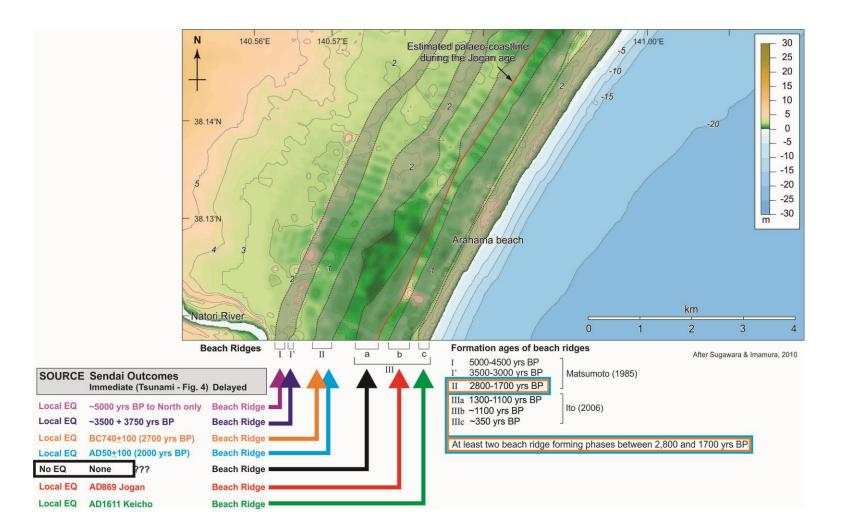


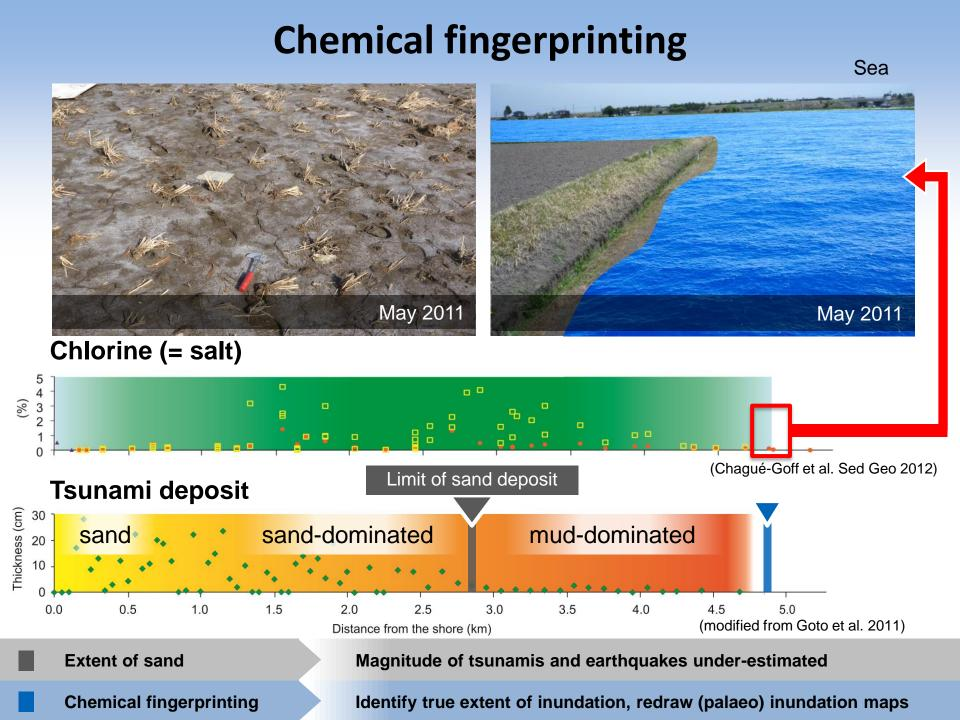
# Tsunamis linked to numerous easily identifiable environmental after-effects





#### Japan beach ridges identify previously unknown events







#### Increasing focus on palaeotsunamis

- o Offers evidence of new sources and magnitudes
- o Provides Australasian/Pacific-wide data of contemporaneous events
- o Places historical "perceptions/thinking" in broader context
- Provides PHYSICAL evidence of past events (coast may have been different but for larger events, pretty irrelevant)
- o Offers alternative to forward modelling by working backwards (inverse modelling) to determine wave heights and sources
- Deeper time. Growing recognition of at least order of magnitude in event sizes between historical and palaeo