New Zealand Lifelines

2015 National Lifelines Forum Christchurch

104

Forum in Overview: Day One

- Understanding and responding to future challenges preparing communities for the uncertain
- The Thirty Year New Zealand Infrastructure Plan
- Key infrastructure learnings from the Canterbury Earthquakes
- Field Trip

Forum in Overview: Day Two

- Lifelines Groups:
 - Breakfast meeting for Project Managers and Chairs
 - Nationally consistent vulnerability assessment projects
- Lifelines and CDEM
- Research for Lifelines
- Towards a Local Government Risk Agency
- Tsunami impacts on Lifelines
- Snapshots and Hot Topics



The financial support of EQC for the National Lifelines Forum is gratefully acknowledged









Keeping the energy flowing





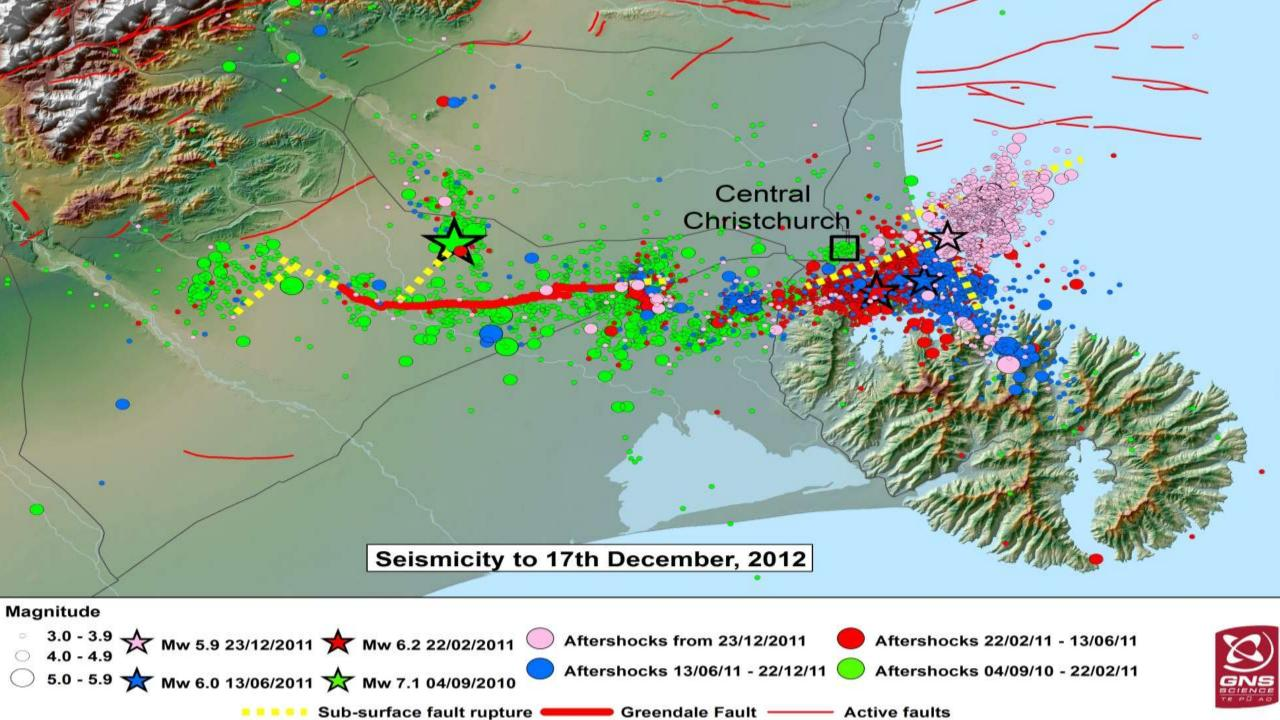






MINISTRY OF BUSINESS, INNOVATION & EMPLOYMENT HĪKINA WHAKATUTUKI











A Multi-disciplinary Approach to the Vulnerability of Lifelines to Natural Hazards

based on the work of the Christchurch Engineering Lifelines Group

Keynote Presentation

Greater Christchurch Resilience

Mike Gillooly

Chief Resilience Officer, Christchurch City Council

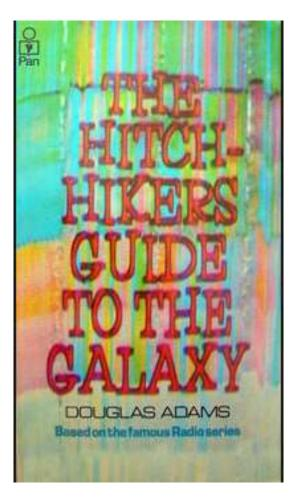
Greater Christchurch Resilience

Infrastructure Lifelines Forum

21 October 2015



Greater Christchurch Preliminary Resilience Assessment



"A common mistake that people make when trying to design something completely foolproof is to underestimate the ingenuity of complete fools."

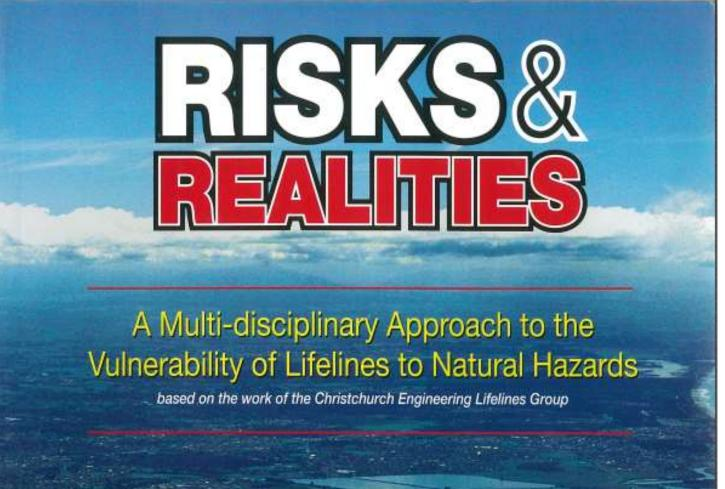
- Douglas Adams

Greater Christchurch Preliminary Resilience Assessment

Too Big To Fail?



Greater Christchurch Preliminary Resilience Assessment



Greater Christchurch Preliminary Resilience Assessment

Judith Rodin the Resilience Dividend

> "There is no ultimate or end state of resilience. But, by working together to build resilience to the greatest degree possible, we can reduce our reliance on crisis as a driver of change and, instead, deliberately take the future into our own hands – for the well-being of our families, our communities, our cities, and indeed, the planet we all share."

Greater Christchurch Urban Development Strategy

UDS Guiding Principles and Strategic Directions.

.....Sustainable prosperity will be achieved through....

Leadership	Providing good governance
Partnership	Working in a collaborative and coordinated manner
Responsibility	Communities as a great place to live
Resilience	Managing risk and uncertainty
Adaptability	Taking into account the past and anticipating the future
Innovation	Finding creative, pragmatic, cultural and resourceful approaches to solutions
Integration	Integrating environmental, land-use, infrastructure, social, cultural, economic and governance goals in all decision making
Restoration	Ensuring natural systems are valued and protected through restoring and enhancing biodiversity and ecological integrity

Greater Christchurch Preliminary Resilience Assessment

Resilient systems exhibit certain qualities

that enable them to withstand, respond, and adapt more readily to shocks and stresses

Ability to learn	Reflective
and act	Resourceful
conceiving systems & assets that can withstand shocks & stresses as well as using alternative strategies to facilitate rapid recovery	Robust
	Redundant
	Flexi <u>b</u> le
planned to take account of	Inclusive
city-wide needs and promote coordinated actions	Integrated

Greater Christchurch Preliminary Resilience Assessment



Focus Areas

1.

- **Participative leadership and governance** a city that participates in decisions that affect them.
- 2. Securing a prosperous future that is open, innovative and attracts people.
 - Understanding and responding to future challenges becoming better prepared for the uncertain.
 - **Connected neighborhoods and communities** a city that is healthy, affordable, and safe.

Greater Christchurch Preliminary Resilience Assessment

Resilience Theme - Housing Affordability

Issues

- Severe housing deprivation
- Prices increased
- Average rents up (35.5%)

Key Questions

- extent
- distribution
- opportunities
- integration
- Lessons learned



Greater Christchurch Preliminary Resilience Assessment

Resilience Theme - Securing Our Future in the Eastern Parts of the City

Issues

- Low lying
- Severely affected by earthquakes
- Goes beyond housing

Key Questions

- Land Use Planning
- What more do we need to know.
- Social Cohesion
- integration
- Lessons learned



Greater Christchurch Preliminary Resilience Assessment

Resilience Theme - Understanding Risk and Tools for Mitigation

Issues

- Ongoing seismic activity.
- Focus is on risk
- How to plan, assess and mitigate

• Key Questions

- What are the levers
- How to work with stakeholders
- Integrate efforts
- Risk sharing models
- Lessons learned







Greater Christchurch Preliminary Resilience Assessment

Resilience Theme - Community and Social Cohesion

Issues

- Most frequently used word
- Importance of networks and support systems.
- Positive diversity and the migrant workforce

Key Questions

- Embrace increasing diversity
- Ageing population
- Draw together current work.



Greater Christchurch Preliminary Resilience Assessment

Resilience Theme - Community Leadership

Issues

- Post quake community responses
- Led by community and Iwi.
- Emergence of new leaders
- Enabling environment

Key Questions

- Give agency
- Maintain enabling environment
- Learn from others
- Culture of possibility



Greater Christchurch Preliminary Resilience Assessment

Resilience Theme - Building trust between the community and decision makers

Issues

- More trusting relationships
- Transformational engagement
- Transition is an opportunity

• Key Questions

- Learn from existing approaches
- Certainty in transition phase
- Shared vision



Greater Christchurch Preliminary Resilience Assessment

Resilience Theme - The Role of Innovation

Issues

- New and sustainable growth
- Interrogate existing problems
- Innovation through creativity and creative enterprise.
- Innovation and technology

• Key Questions

- Role in our economic future.
- Empower and encourage more people.
- Entrepreneurial culture
- Role of private funding.



Greater Christchurch Preliminary Resilience Assessment

Resilience Theme - Urban Form

Issues

- CBD and suburbs affected by the quakes.
- Build back better
- Population, economic growth, housing needs

Key Questions

- extent
- distribution
- opportunities
- integration
- Lessons learned



The Christchurch Resilience Challenge

We are looking to build:

"The capacity of individuals, communities, institutions, businesses and systems within a city to survive, adapt, and grow no matter what kinds of chronic stresses and acute shocks they experience"

RESILIENT

CHRISTCHURCH

(100 Resilient Cities).

Greater Christchurch Preliminary Resilience Assessment